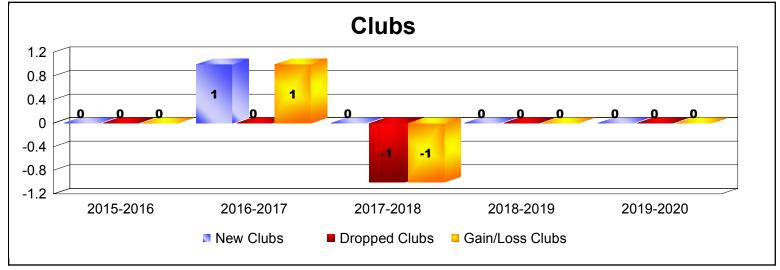
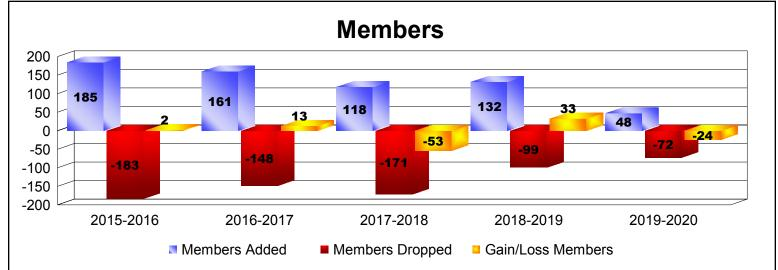
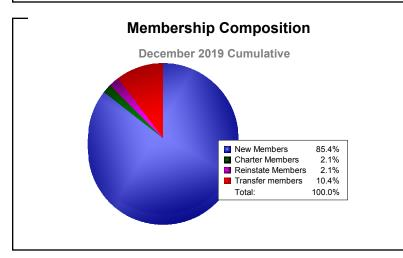
District 114 W

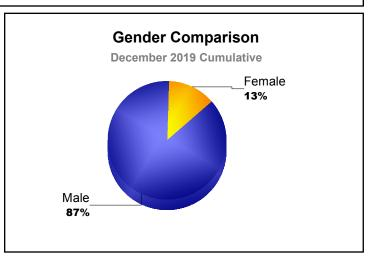
As of December 2019 Cumulative

Year	New Clubs	Dropped Clubs	Gain/ Loss Clubs	New Members	Charter Members	Reinstate Members	Transfer Members	Total Member Added	Total Members Dropped	Gain/ Loss Members
2015-2016	0	0	0	177	0	0	8	185	-183	2
2016-2017	1	0	1	124	30	1	6	161	-148	13
2017-2018	0	-1	-1	104	0	2	12	118	-171	-53
2018-2019	0	0	0	126	0	1	5	132	-99	33
2019-2020	0	0	0	41	1	1	5	48	-72	-24
Average	0	0	0	114	6	1	7	129	-135	-6









MBR0065 Page 1 of 1 1/6/2020 4:32:42AM